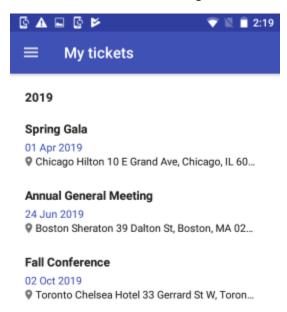
Viewing Tickets and Canceling Events from Mobile Phone - Android

To get started, be sure you have the mobile phone app downloaded from the Google Play Store.

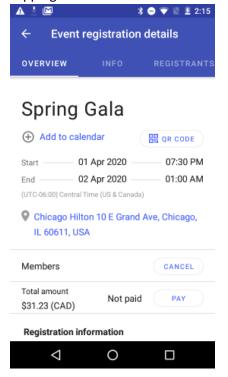
WildApricot's mobile app for members requires Android version 5.1 or later.

Viewing event tickets

Members can view their existing event tickets by tapping **Tickets** within the main menu.



Tapping one of the tickets within the list will display the event registration details.



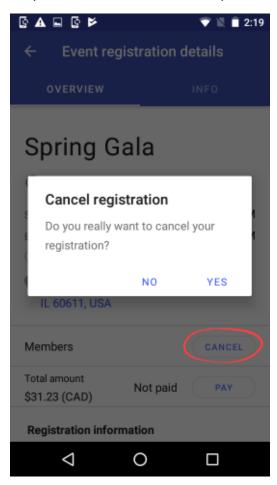
Viewing Tickets and Canceling Events from Mobile Phone - Android

If the event registration fee is not fully paid, members can tap the Pay button to pay the fee online.

To cancel an event registration, a member clicks the **Cancel** button within the event details.

The option to cancel a registration is only available if you have enabled it for the ticket type.

They'll be asked to confirm their request to cancel the event registration.



CURRENTLY, TASS does NOT use the QR Code feature

To display the QR code to scan for quick event check-in, tap the **QR code** option.

